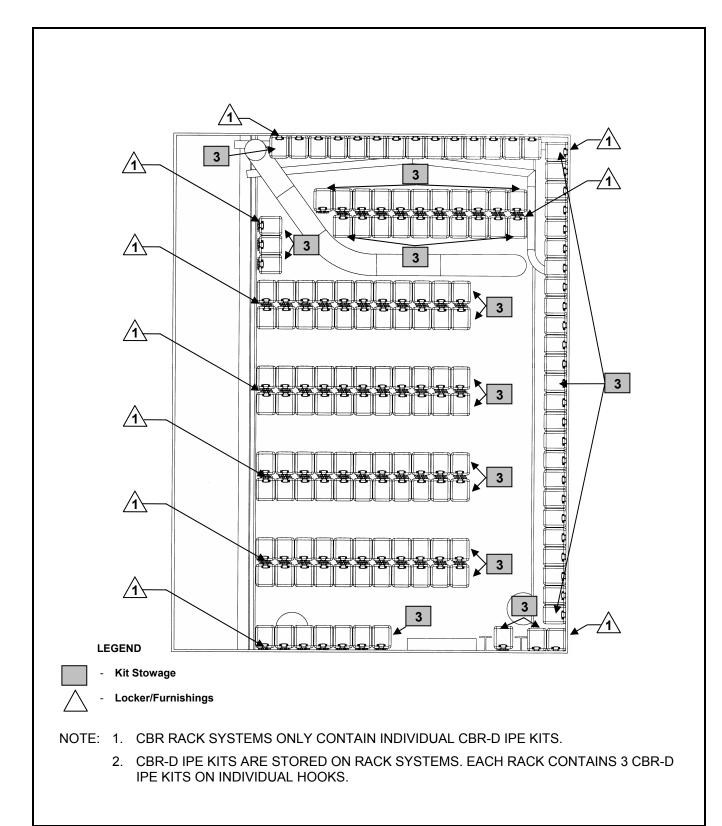
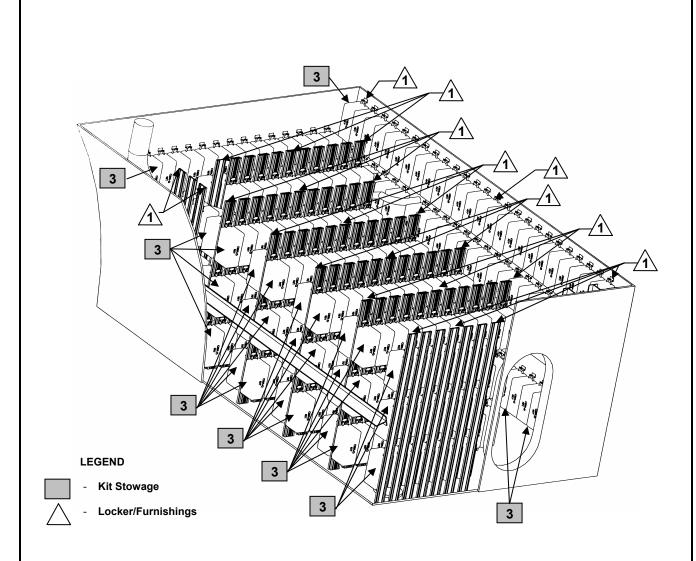
LIST OF MATERIAL/EQUIPMENT			
Location No.	Description	Dwg or Spec No.	Remarks
1	CBR-D IPE Rack System	DC Equipment Stowage Sketch Sec. 4 #098, #099	The number of racks in a space is dependent on the size of the space.
2	MCU-2P Rack System	DC Equipment Stowage Sketch Sec. 4 #101	The number of racks in a space is dependent on the size of the space.
3	CBR-D IPE Kit	DC Equipment Stowage Sketch Sec. 4 #098	The number of racks in a space is dependent on the size of the space.
4	MCU-2P Kit	DC Equipment Stowage Sketch Sec. 4 #101	The number of racks in a space is dependent on the size of the space.
5	Berth		
6	Locker (Personal)		



DAMAGE CONTROL EQUIPMENT STOWAGE SKETCH #005 CBR-D IPE COMPARTMENT STOWAGE

VIEW #1 – OVERHEAD VIEW

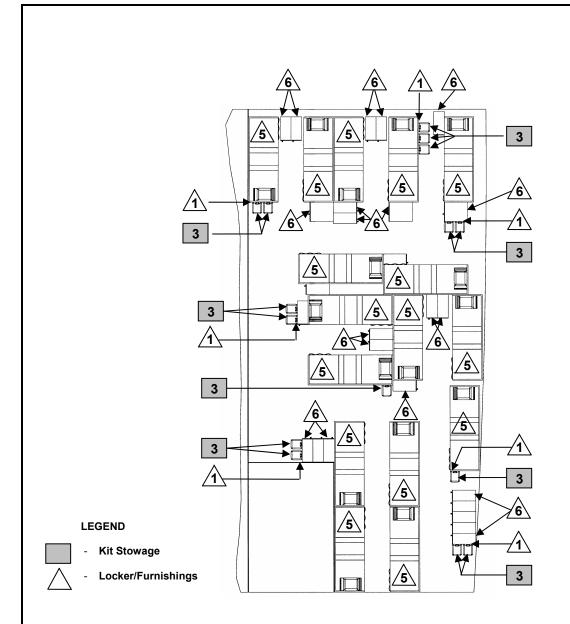


NOTE: 1. CBR RACK SYSTEMS ONLY CONTAIN INDIVIDUAL CBR-D IPE KITS.

2. CBR-D IPE KITS ARE STORED ON RACK SYSTEMS. EACH RACK CONTAINS 3 CBR-D IPE KITS ON INDIVIDUAL HOOKS.

DAMAGE CONTROL EQUIPMENT STOWAGE SKETCH #006 CBR-D IPE COMPARTMENT STOWAGE

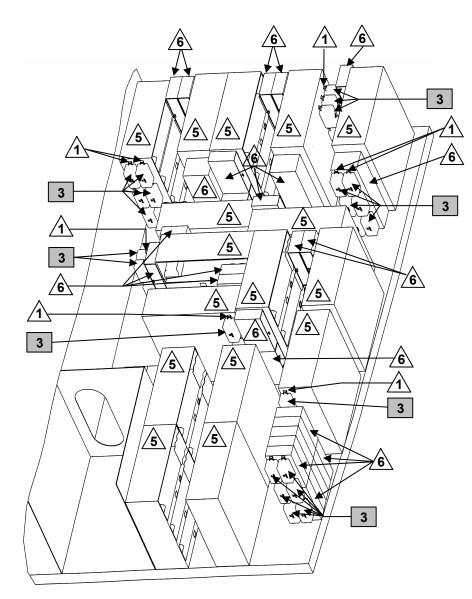
VIEW #2 – 3D VIEW



NOTE: 1. CBR RACK SYSTEMS ONLY CONTAIN INDIVIDUAL CBR-D IPE KITS.

2. CBR-D IPE KITS ARE STORED ON RACK SYSTEMS. EACH RACK CONTAINS 3 CBR-D IPE KITS ON INDIVIDUAL HOOKS.

DAMAGE CONTROL EQUIPMENT STOWAGE SKETCH #007 CBR-D IPE STOWAGE IN BERTHING COMPARTMENT VIEW #1 – OVERHEAD VIEW



LEGEND



- Kit Stowage

- Locker/Furnishings

NOTE: 1. CBR RACK SYSTEMS ONLY CONTAIN INDIVIDUAL CBR-D IPE KITS.

2. CBR-D IPE KITS ARE STORED ON RACK SYSTEMS. EACH RACK CONTAINS 3 CBR-D IPE KITS ON INDIVIDUAL HOOKS.

DAMAGE CONTROL EQUIPMENT STOWAGE SKETCH #008 CBR-D IPE STOWAGE IN BERTHING COMPARTMENT VIEW #2 – 3D VIEW